

Enigma Research

Weekly Highlights

24th August 2022



Table of Contents

- 1. Market Updates: last week's price and market analysis for BTC and the majors.
 - a. Market Movers
 - b. Headline of the Week: August 19th, 2022
- 2. Quantitative Research Highlights: our most discussed insights into spot and derivatives markets.
 - a. Futures Yield Monitor, August 24th, 2022
 - b. Liquid Staking Yields, August 24th, 2022
- 3. DeFi Coverage Universe: fundamental metrics and updates for leading decentralized finance protocols.
 - a. DeFi Coverage Universe Dashboard



Market Update: August 24th, 2022

Market Movers

Indicators	24-Aug	% CH, DoD	
BTC/USD	\$21,564.25	0.43%	
ADA/USD	\$0.46	0.67%	
SOL/USD	\$35.76	0.15%	
XRP/USD	\$0.35	0.75%	
ETH Gas, gwei	27.93	106.13%	
BTC Dominance	38.77%	0.37%	
Total Mkt Cap, T	\$1.06T	-3.18%	

Headline of the Week August 19th 2022 (CoinDesk).

✓ New Auditor for Stablecoin Issuer Tether Confirms Slashing of Commercial Paper Holdings





Futures Yield Monitor: Aug 24, 2022

Bitcoin

SPOT	21,441	21,490

	Spre	ad \$
BTCQ22 AUG	4.33	(29.94)
BTCU22 SEP	(70.67)	(109.94)
BTCV22 OCT	(30.67)	(34.94)
BTCX22 NOV	24.33	30.06
BTCZ22 DEC	59.33	75.06

Spread %	
0.02%	-0.14%
-0.33%	-0.51%
-0.14%	-0.16%
0.11%	0.14%
0.28%	0.35%

Annualized %	
-1.04%	
-3.82%	
-0.21%	
1.04%	
1.35%	

Open Interest			
Actual	Change 1D		
6,615	(2,183)		
5,794	1,249		
626	366		
105	7		
161	13		

21,463

BRTI

Ethereum

5PO1 1,052 1,054	SPOT	1,652	1,654
-----------------------------	------	-------	-------

	Spre	ad \$
ETHQ22 AUG	(0.42)	(1.22)
ETHU22 SEP	(10.42)	(10.72)
ETHV22 OCT	(17.42)	(15.22)
ETHX22 NOV	(22.42)	(16.22)
ETHZ22 DEC	(22.92)	(17.22)

Spread %		
-0.03%	-0.07%	
-0.63%	-0.65%	
-1.05%	-0.92%	
-1.36%	-0.98%	
-1.39%	-1.04%	

Annualized %		
-6.09%	-1.68%	
-6.79%	-5.90%	
-6.24%	-4.89%	
-5.55%	-3.65%	
-4.12%	-2.83%	

Open Interest		
Actual	Cha	nge 1D
1,467	4	(588)
1,804	1	456
299	介	60
87	1	13
167	1	4

1,653

ETHUSD_RTI

Liquid Staking Yields: Aug 24, 2022

PAIR	Bas	sis %
stETH-ETH	2.70%	2.66%
stSOL-SOL	-5.20%	-4.84%
stMATIC-MATIC	-3.55%	-3.42%

Staking %	
3.90%	
5.30%	
6.30%	

Annualized %					
6.61%	6.56%				
0.08%	0.44%				
2.74%	2.87%				

Volume					
Tokens M					
0.0549					
0.0027					
0.8729					

Updated: 24/08/2022 09:42ET

^{*}Note: Annualized % uses CME BRTI & ETHUSD_RTI

^{*}Note: yields are indicative only Basis % = Current (Liq St Token - Token); Annualized % = Basis APR + Staking APR



DeFi Coverage Universe Dashboard

Aave

Report. 10/13/21	AAVE	24H	7D	30D	200D
Price & Returns	\$89.5	0.0%	-5.7%	9.9%	-46.2%
Ann StDev		7.3%	18.6%	56.7%	
Mkt Cap, M	\$0	Circ	Max	TVL, M	MC/TVL
Supply, M		-	16	\$5,149	0.0x
Scenarios to 12/31/21		Bull	Base	Bear	
% from Current		55.5%	16.7%	-36.0%	



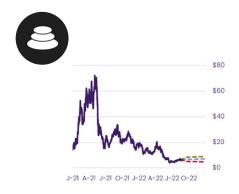
Alchemix

Report. 8/10/21	ALCX	24H	7D	30D	200D
Price & Returns	\$27.3	-1.8%	-6.2%	8.8%	-84.6%
Ann StDev		8.1%	18.0%	38.3%	
Mkt Cap, M	\$47	Circ	Max	TVL, M	MC/TVL
Supply, M		2	2	\$118	0.4x
Scenarios to 12/31/21		Bull	Base	Bear	
% from Current		36.1%	6.9%	-26.8%	



Balancer

Report: 9/7/21	BAL	24H	7D	30D	200D
Price & Returns	\$6.5	-0.2%	4.7%	29.0%	-53.3%
Ann StDev		6.8%	16.4%	40.3%	
Mkt Cap, M	\$335	Circ	Max	TVL, M	MC/TVL
Supply, M		52	100	\$1,522	0.2x
Scenarios to 12/31/21		Bull	Base	Bear	
% from Current		37.0%	8.6%	-27.2%	



Bancor

Report. 7/27/21	BNT	24H	7D	30D	200D
Price & Returns	\$0.5	-0.5%	-7.1%	1.0%	-81.6%
Ann StDev		4.9%	11.9%	24.0%	
Mkt Cap, M	\$101	Circ	Max	TVL, M	MC/TVL
Supply, M		205	237	\$87	1.2x
Scenarios to 12/31/21		Bull	Base	Bear	
% from Current		25.1%	8.2%	-20.2%	

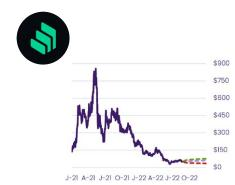




DeFi Coverage Universe Dashboard

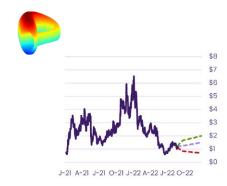
Compound

Report. 10/6/21	СОМР	24H	7D	30D	YTD
Price & Returns	\$51.5	1.3%	-8.1%	3.2%	-62.2%
Ann StDev		7.0%	17.3%	44.3%	
Mkt Cap, M	\$514	Circ	Max	TVL, M	MC/TVL
Supply, M		10	10	\$2,828	0.2x
Scenarios to 12/31/21		Bull	Base	Bear	
% from Current		49.2%	18.4%	-33.2%	



Curve

Report: 9/14/21	CRV	24H	7D	30D	200D
Price & Returns	\$1.2	0.3%	6.6%	1.0%	-65.3%
Ann StDev		8.9%	22.5%	54.7%	
Mkt Cap, M	\$2,153	Circ	Max	TVL, M	MC/TVL
Supply, M		1,809	3,303	\$5,909	0.4x
Scenarios to 12/31/21		Bull	Base	Bear	
% from Current		69.1%	27.3%	-41.2%	



dYdX

Report. 10/19/21	DYDX	24H	7D	30D	200D
Price & Returns	\$1.8	-0.9%	2.5%	-5.9%	-72.2%
Ann StDev		7.7%	19.1%	36.8%	
Mkt Cap, M	\$1,799	Circ	Max	TVL, M	MC/TVL
Supply, M		1,000	1,000	\$507	3.5x
Scenarios to 12/31/21		Bull	Base	Bear	
% from Current		32.7%	3.9%	-24.9%	



MakerDAO

Report. 8/19/21	MKR	24H	7D	30D	200D
Price & Returns	\$856.5	0.1%	-4.3%	-4.1%	-62.0%
Ann StDev		7.1%	17.6%	40.0%	
Mkt Cap, M	\$838	Circ	Max	TVL, M	MC/TVL
Supply, M		1	1	\$8,154	0.1x
Scenarios to 12/31/21		Bull	Base	Bear	
% from Current		49.8%	21.1%	-33.5%	

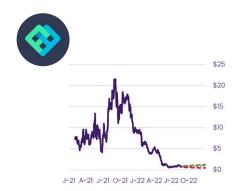






Perpetual

Report. 11/2/21	PERP	24H	7D	30D	200D
Price & Returns	\$0.8	-1.4%	-11.2%	3.7%	-88.3%
Ann StDev		7.9%	19.3%	41.2%	
Mkt Cap, M	\$113	Circ	Max	TVL, M	MC/TVL
Supply, M		150	150	\$23	5.0x
Scenarios to 12/31/21		Bull	Base	Bear	
% from Current		66.3%	35.9%	-40.1%	



SushiSwap

Report. 7/19/21	SUSHI	24H	7D	30D	200D
Price & Returns	\$1.2	-0.4%	-7.2%	-11.2%	-74.2%
Ann StDev		8.0%	18.4%	54.8%	
Mkt Cap, M	\$295	Circ	Max	TVL, M	MC/TVL
Supply, M		244	250	\$711	0.4x
Scenarios to 12/31/21		Bull	Base	Bear	
% from Current		53.0%	15.0%	-35.0%	



Synthetix

Report: 8/24/21	SNX	24H	7D	30D	200D
Price & Returns	\$3.1	1.1%	-5.0%	3.7%	-46.5%
Ann StDev		8.0%	18.7%	32.8%	
Mkt Cap, M	\$899	Circ	Max	TVL, M	MC/TVL
Supply, M		292	237	\$522	1.7x
Scenarios to 12/31/21		Bull	Base	Bear	
% from Current		32.2%	5.3%	-24.6%	



Yearn

Report. 9/21/21	YFI	24H	7D	30D	200D
Price & Returns	\$9,325.0	1.1%	-8.7%	48.6%	-62.9%
Ann StDev		7.2%	16.8%	32.1%	
Mkt Cap, M	\$342	Circ	Max	TVL, M	MC/TVL
Supply, M		0	0	\$579	0.6x
Scenarios to 12/31/21		Bull	Base	Bear	
% from Current		35.0%	10.3%	-26.1%	



Notes

Projected prices are determined with the historical average standard deviation of the price returns over the last 24H, 7D, 30D, and 200D periods. Positive projected prices add 0.5*StDev of returns for the corresponding historical period to the last actual $price.\ Negative\ projected\ prices\ subtract\ 0.5*StDev.\ The\ projected\ period\ is\ noted\ in\ each\ asset's\ section\ of\ the\ research$ coverage universe dashboard.



About Us

Enigma Securities is a leading, regulated liquidity provider, offering its clients bespoke liquidity solutions through the use of a proprietary electronic trading platform and API access.

The firm was founded in 2017 as a subsidiary of Makor Partners Ltd, amid growing institutional demand for digital asset trading. Looking to seize the new, exciting opportunities presented by cryptocurrencies and blockchain technology. Enigma became one of the first regulated brokerage firms to set up banking relationships and custody solutions to meet institutional standards.

Since its launch, the firm has expanded its capabilities to the broader Fintech arena, leading innovation while working to bridge the gap between the traditional financial services industry and cryptocurrency markets.



Disclaimer

This document has been prepared by Enigma Securities Limited, with contributions from Smart Money Financial Services, Inc. in cooperation with members of the Makor Group ("Makor" or the "Makor Group") including Makor Securities London Limited, Oscar Gruss & Son, Inc. and Enigma Securities Limited. This document is in-tended for institutional investors and is not subject to all the independence and disclosure standards applicable to research reports prepared for retail investors. This information represents neither an offer to buy or sell any security or cryptocurrency nor, because it does not take into account the differing needs of individual clients, investment advice. Trading cryptocurrency and related instruments carries a high level of risk and may not be suitable for all investors. Those seeking investment advice specific to their financial profiles and goals should contact their Makor Group representative. Makor believes this information to be reliable, but no representation is made as to accuracy or completeness. This information does not analyze every material fact concerning a company, industry, security, or cryptocurrency. Makor assumes that this information will be read in conjunction with other publicly available data. Matters discussed here are subject to change without notice. There can be no assurance that reliance on the information contained here will produce profitable results.

A security or other instrument denominated in a foreign currency is subject to fluctuations in currency ex-change rates, which may have an adverse effect on the value of the security or instrument upon the conversion into local currency of dividends, interest, or sales proceeds. Makor trades, and will continue to trade, the securities covered in this document on a discretionary basis on behalf of certain clients. Such trading interests may be contrary to or entered into in advance of this document.