

Enigma Research Weekly Highlights

21st September 2022



Table of Contents

- 1. Market Updates: last week's price and market analysis for BTC and the majors.
 - a. Market Movers
 - b. Headline of the Week: September 21st, 2022
- 2. Quantitative Research Highlights: our most discussed insights into spot and derivatives markets.
 - a. Futures Yield Monitor, September 21st, 2022
 - b. Liquid Staking Yields, September 21st, 2022
- 3. DeFi Coverage Universe: fundamental metrics and updates for leading decentralized finance protocols.
 - a. DeFi Coverage Universe Dashboard



Market Update: September 21, 2022

Market Movers

Indicators	21-Sep	% CH, DoD	
BTC/USD	\$19,262.93	1.31%	
ADA/USD	\$0.45	1.73%	
SOL/USD	\$32.07	0.41%	
XRP/USD	\$0.40	4.7%	
ETH Gas, gwei	10.08	70.85%	
BTC Dominance	32.87%	5.99%	
Total Mkt Cap, T	\$1.12T	-3.16%	

Headline of the Week September 21st 2022 (CoinDesk).

☑ Evaluating Ethereum: 1 Week After the Merge





Futures Yield Monitor: Sep 21, 2022

Bitcoin

SPOT	19,285	19,290

	Spread \$	
BTCU22 SEP	(5.00)	(5.00)
BTCV22 OCT	(30.00)	(10.00)
BTCX22 NOV	(20.00)	25.00
BTCZ22 DEC	-	70.00
BTCF23 JAN	10.00	140.00

Spread %		
-0.03%	-0.03%	
-0.16%	-0.05%	
-0.10%	0.13%	
0.00%	0.36%	
0.05%	0.73%	

Annualized %		
-3.65% -2.60%		
-2.16%	-0.89%	
-0.94%	0.51%	
-0.23%	1.18%	
-0.03%	1.96%	

Open Interest		
Actual	Chan	ge 1D
10,803	1	147
2,686	1	65
232		72
156	•	(7)
5	-	-

ETHUSD_RTI

19,297

BRTI

Ethereum

SPOT	1,351	1,351
	1	

	Spread \$	
ETHU22 SEP	(2.49)	(2.18)
ETHV22 OCT	(5.49)	(4.18)
ETHX22 NOV	(7.49)	(1.18)
ETHZ22 DEC	(13.49)	5.82
ETHF23 JAN	(13.99)	5.82

Spread %		
-0.18%	-0.16%	
-0.41%	-0.31%	
-0.55%	-0.09%	
-1.00%	0.43%	
-1.04%	0.43%	

Annualized %		
-3.91%	-2.40%	
-3.14%	-2.05%	
-2.62%	0.08%	
-3.33%	1.95%	
-2.70%	1.52%	

Open Interest		
Actual	Change 1D	
3,420	15	
498	75	
121	-	
174	_	
8	-	

1,350

Liquid Staking Yields: Sep 21, 2022

PAIR	Basis %	
ETH-stETH	0.79%	0.64%
SOL-stSOL	-5.43%	-5.86%
MATIC-stMATIC	-3.90%	-3.85%

Staking %
5.30%
5.50%
6.30%

Annualized %						
6.09%	5.94%					
0.06%	-0.38%					
2.39%	2.43%					

Volume					
Tokens M					
0.2506					
0.0097					
0.2631					

Updated: 21/09/2022 09:30ET

^{*}Note: Annualized % uses CME BRTI & ETHUSD_RTI

^{*}Note: yields are indicative only Basis % = Current (Token - Liq St Token); Annualized % = Basis APR + Staking APR



DeFi Coverage Universe Dashboard

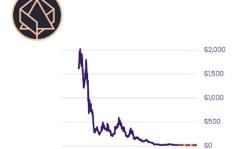
Aave

Report. 10/13/21	AAVE	24H	7D	30D	200D
Price & Returns	\$76.5	3.3%	-2.6%	-13.6%	-38.6%
Ann StDev		7.2%	18.3%	55.6%	
Mkt Cap, M	\$1,220	Circ	Max	TVL, M	MC/TVL
Supply, M		16	16	\$5,075	0.2x
Scenarios to 12/31/21		Bull	Base	Bear	
% from Current		49.1%	12.4%	-33.2%	



Alchemix

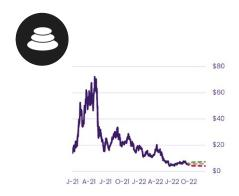
Report. 8/10/21	ALCX	24H	7D	30D	200D
Price & Returns	\$20.5	1.0%	-3.3%	-25.2%	-82.2%
Ann StDev		7.9%	17.6%	37.4%	
Mkt Cap, M	\$35	Circ	Max	TVL, M	MC/TVL
Supply, M		2	2	\$71	0.5x
Scenarios to 12/31/21		Bull	Base	Bear	
% from Current		33.2%	5.2%	-25.2%	



J-21 A-21 J-21 O-21 J-22 A-22 J-22 O-22

Balancer

Report: 9/7/21	BAL	24H	7D	30D	200D
Price & Returns	\$5.4	1.8%	-9.6%	-14.6%	-53.7%
Ann StDev		6.8%	16.3%	39.5%	
Mkt Cap, M	\$284	Circ	Max	TVL, M	MC/TVL
Supply, M		52	100	\$1,488	0.2x
Scenarios to 12/31/21		Bull	Base	Bear	
% from Current		33.9%	6.5%	-25.5%	



Bancor

Report. 7/27/21	BNT	24H	7D	30D	200D
Price & Returns	\$0.4	1.0%	-7.7%	-11.5%	-80.8%
Ann StDev		4.9%	11.7%	23.4%	
Mkt Cap, M	\$85	Circ	Max	TVL, M	MC/TVL
Supply, M		195	237	\$80	1.1x
Scenarios to 12/31/21		Bull	Base	Bear	
% from Current		22.7%	6.5%	-18.6%	

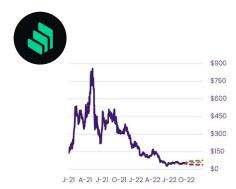




DeFi Coverage Universe Dashboard

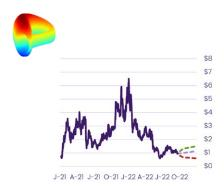
Compound

D
%
۷L
2x
V



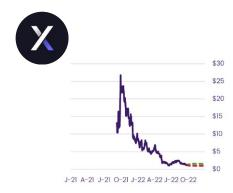
Curve

Report. 9/14/21	CRV	24H	7D	30D	200D
Price & Returns	\$0.9	-0.3%	-10.5%	-14.4%	-58.1%
Ann StDev		8.8%	22.1%	53.7%	
Mkt Cap, M	\$1,707	Circ	Max	TVL, M	MC/TVL
Supply, M		1,824	3,303	\$5,201	0.3x
Scenarios to 12/31/21		Bull	Base	Bear	
% from Current		59.4%	20.6%	-37.6%	



dYdX

Report. 10/19/21	DYDX	24H	7D	30D	200D
Price & Returns	\$1.2	0.0%	-5.9%	-28.3%	-75.9%
Ann StDev		7.5%	18.5%	35.7%	
Mkt Cap, M	\$1,233	Circ	Max	TVL, M	MC/TVL
Supply, M		1,000	1,000	\$475	2.6x
Scenarios to 12/31/21		Bull	Base	Bear	
% from Current		30.5%	2.8%	-23.6%	



MakerDAO

Report. 8/19/21	MKR	24H	7D	30D	200D
Price & Returns	\$621.5	1.8%	-5.8%	-26.1%	-66.2%
Ann StDev		7.0%	17.3%	39.7%	
Mkt Cap, M	\$605	Circ	Max	TVL, M	MC/TVL
Supply, M		1	1	\$8,122	0.1x
Scenarios to 12/31/21		Bull	Base	Bear	
% from Current		43.0%	16.0%	-30.3%	







Perpetual

Report. 11/2/21	PERP	24H	7D	30D	200D
Price & Returns	\$0.6	2.0%	-6.1%	-24.9%	-86.0%
Ann StDev		7.8%	19.0%	40.6%	
Mkt Cap, M	\$86	Circ	Max	TVL, M	MC/TVL
Supply, M		150	150	\$22	3.9x
Scenarios to 12/31/21		Bull	Base	Bear	
% from Current		54.6%	26.7%	-35.6%	



SushiSwap

Report. 7/19/21	SUSHI	24H	7D	30D	200D
Price & Returns	\$1.1	1.8%	-5.4%	-11.3%	-66.0%
Ann StDev		8.0%	18.1%	53.7%	
Mkt Cap, M	\$257	Circ	Max	TVL, M	MC/TVL
Supply, M		245	250	\$603	0.4x
Scenarios to 12/31/21		Bull	Base	Bear	
% from Current		47.4%	11.2%	-32.5%	



Synthetix

Report: 8/24/21	SNX	24H	7D	30D	200D
Price & Returns	\$2.4	0.8%	-8.0%	-20.9%	-38.5%
Ann StDev		8.0%	18.4%	32.4%	
Mkt Cap, M	\$706	Circ	Max	TVL, M	MC/TVL
Supply, M		298	237	\$463	1.5x
Scenarios to 12/31/21		Bull	Base	Bear	
% from Current		30.2%	4.1%	-23.5%	



Yearn

Report. 9/21/21	YFI	24H	7D	30D	200D
Price & Returns	\$8,460.0	-0.1%	-0.7%	-5.3%	-58.3%
Ann StDev		7.1%	16.5%	31.6%	
Mkt Cap, M	\$310	Circ	Max	TVL, M	MC/TVL
Supply, M		0	0	\$502	0.6x
Scenarios to 12/31/21		Bull	Base	Bear	
% from Current		31.6%	7.9%	-24.2%	



Notes

Projected prices are determined with the historical average standard deviation of the price returns over the last 24H, 7D, 30D, and 200D periods. Positive projected prices add 0.5*StDev of returns for the corresponding historical period to the last actual $price.\ Negative\ projected\ prices\ subtract\ 0.5*StDev.\ The\ projected\ period\ is\ noted\ in\ each\ asset's\ section\ of\ the\ research$ coverage universe dashboard.



About Us

Enigma Securities is a leading, regulated liquidity provider, offering its clients bespoke liquidity solutions through the use of a proprietary electronic trading platform and API access.

The firm was founded in 2017 as a subsidiary of Makor Partners Ltd, amid growing institutional demand for digital asset trading. Looking to seize the new, exciting opportunities presented by cryptocurrencies and blockchain technology. Enigma became one of the first regulated brokerage firms to set up banking relationships and custody solutions to meet institutional standards.

Since its launch, the firm has expanded its capabilities to the broader Fintech arena, leading innovation while working to bridge the gap between the traditional financial services industry and cryptocurrency markets.



Disclaimer

This document has been prepared by Enigma Securities Limited, with contributions from Smart Money Financial Services, Inc. in cooperation with members of the Makor Group ("Makor" or the "Makor Group") including Makor Securities London Limited, Oscar Gruss & Son, Inc. and Enigma Securities Limited. This document is in-tended for institutional investors and is not subject to all the independence and disclosure standards applicable to research reports prepared for retail investors. This information represents neither an offer to buy or sell any security or cryptocurrency nor, because it does not take into account the differing needs of individual clients, investment advice. Trading cryptocurrency and related instruments carries a high level of risk and may not be suitable for all investors. Those seeking investment advice specific to their financial profiles and goals should contact their Makor Group representative. Makor believes this information to be reliable, but no representation is made as to accuracy or completeness. This information does not analyze every material fact concerning a company, industry, security, or cryptocurrency. Makor assumes that this information will be read in conjunction with other publicly available data. Matters discussed here are subject to change without notice. There can be no assurance that reliance on the information contained here will produce profitable results.

A security or other instrument denominated in a foreign currency is subject to fluctuations in currency ex-change rates, which may have an adverse effect on the value of the security or instrument upon the conversion into local currency of dividends, interest, or sales proceeds. Makor trades, and will continue to trade, the securities covered in this document on a discretionary basis on behalf of certain clients. Such trading interests may be contrary to or entered into in advance of this document.