

Enigma Research

Weekly Highlights

15th June 2022



Table of Contents

- 1. Market Updates: last week's price and market analysis for BTC and the majors.
 - a. Market Movers
 - b. Headline of the Week: June 13th, 2022
- 2. Quantitative Research Highlights: our most discussed insights into spot and derivatives markets.
 - a. Futures Yield Monitor, June 15th, 2022
- 3. DeFi Coverage Universe: fundamental metrics and updates for leading decentralized finance protocols.
 - a. DeFi Coverage Universe Dashboard



Market Update: June 15th, 2022

Market Movers

Indicators	15-June	% CH, DoD	
BTC/USD	\$21,606.49	-3.45%	
ADA/USD	\$0.48%	-4.87%	
SOL/USD	\$29.72	-0.82%	
XRP/USD	\$0.31	-0.25%	
ETH Gas, gwei	39.7	79.39%	
BTC Dominance	44.86%	0.46%	
Total Mkt Cap, T	\$0.91 T	-2.74%	

Headline of the Week

June 13th 2022 (Wall St Journal).

Big Crypto Lender Celsius Freezes All Account Withdrawals





Futures Yield Monitor: June 15, 2022

Bitcoin

SPOT	21,110	21,120

	Spread \$	
BTCM22 JUN	(125.00)	(120.00)
BTCN22 JUL	(45.00)	(25.00)
BTCQ22 AUG	35.00	110.00
BTCU22 SEP	80.00	180.00
BTCV22 OCT	120.00	295.00

Spread %		
-0.59%	-0.57%	
-0.21%	-0.12%	
0.17%	0.52%	
0.38%	0.85%	
0.57%	1.40%	

Annua	Annualized %		
-33.92%	-31.05%		
-3.80%	-2.63%		
-0.39%	1.56%		
0.45%	2.22%		
0.87%	3.23%		

Open Interest		
Actual	Char	nge 1D
9,021	1	(265)
2,844	1	493
272	1	(7)
57	1	(2)
5	\Rightarrow	-

Ethereum

SPOT	1,110	1,113

	Spre	ad \$
ETHM22 JUN	(2.00)	(3.00)
ETHN22 JUL	(1.00)	(1.00)
ETHQ22 AUG	(1.00)	2.00
ETHU22 SEP	-	7.00
ETHV22 OCT	(37.00)	66.00

Spread %		
-0.01%	-0.01%	
0.00%	0.00%	
0.00%	0.01%	
0.00%	0.03%	
-0.18%	0.31%	

Annualized %		
-21.66%	-14.38%	
-3.69%	-1.45%	
-2.16%	0.46%	
-1.21%	1.85%	
-9.94%	15.79%	

Open Interest		
Actual	Change 1D	
2,890	(46)	
291	29	
45	2	
133	2	
3	-	

ETHUSD_RTI

1,114

Updated: 15/06/2022 9:44ET

^{*}Note: Annualized % uses CME BRTI & ETHUSD_RTI



DeFi Coverage Universe Dashboard

Aave

Report. 10/13/21	AAVE	24H	7D	30D	200D
Price & Returns	\$57.2	-8.1%	-53.1%	-38.3%	-140.4%
Ann StDev		7.4%	18.4%	39.8%	
Mkt Cap, M	\$915	Circ	Max	TVL, M	MC/TVL
Supply, M		16	16	\$4,961	0.2x
Scenarios to 12/31/21		Bull	Base	Bear	
% from Current		57.2%	25.2%	-36.6%	



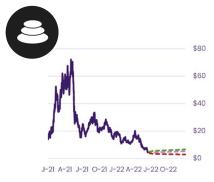
Alchemix

Report. 8/10/21	ALCX	24H	7D	30D	200D
Price & Returns	\$18.4	-11.3%	-45.8%	-59.6%	-282.0%
Ann StDev		8.1%	19.2%	41.8%	
Mkt Cap, M	\$29	Circ	Max	TVL, M	MC/TVL
Supply, M		2	2	\$147	0.2x
Scenarios to 12/31/21		Bull	Base	Bear	
% from Current		87.5%	51.4%	-46.9%	



Balancer

Report: 9/7/21	BAL	24H	7D	30D	200D
Price & Returns	\$4.4	-7.2%	-57.1%	-67.4%	-150.4%
Ann StDev		6.9%	16.8%	38.8%	
Mkt Cap, M	\$219	Circ	Max	TVL, M	MC/TVL
Supply, M		50	100	\$1,371	0.2x
Scenarios to 12/31/21		Bull	Base	Bear	
% from Current		51.8%	22.0%	-34.3%	



Bancor

Report: 7/27/21	BNT	24H	7D	30D	200D
Price & Returns	\$0.7	-9.1%	-55.2%	-63.9%	-164.7%
Ann StDev		4.9%	11.7%	23.3%	
Mkt Cap, M	\$192	Circ	Max	TVL, M	MC/TVL
Supply, M		256	237	\$318	0.6x
Scenarios to 12/31/21		Bull	Base	Bear	
% from Current		38.0%	20.9%	-27.7%	

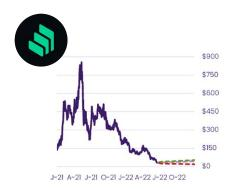




DeFi Coverage Universe Dashboard

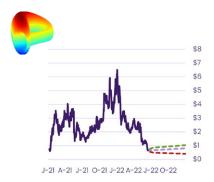
Compound

Report. 10/6/21	COMP	24H	7D	30D	YTD
Price & Returns	\$31.2	-11.5%	-58.3%	-76.1%	-216.0%
Ann StDev		7.1%	16.8%	40.1%	
Mkt Cap, M	\$312	Circ	Max	TVL, M	MC/TVL
Supply, M		10	10	\$2,759	0.1x
Scenarios to 12/31/21		Bull	Base	Bear	
% from Current		69.4%	37.9%	-41.2%	



Curve

Report: 9/14/21	CRV	24H	7D	30D	200D
Price & Returns	\$0.7	-10.3%	-56.2%	-73.1%	-199.9%
Ann StDev		9.0%	21.3%	38.8%	
Mkt Cap, M	\$1,156	Circ	Max	TVL, M	MC/TVL
Supply, M		1,766	3,303	\$5,531	0.2x
Scenarios to 12/31/21		Bull	Base	Bear	
% from Current		58.6%	24.2%	-37.2%	



dYdX

Report. 10/19/21	DYDX	24H	7D	30D	200D
Price & Returns	\$1.1	-3.8%	-39.4%	-49.7%	
Ann StDev		7.9%	18.4%	34.6%	
Mkt Cap, M	\$1,132	Circ	Max	TVL, M	MC/TVL
Supply, M		1,000	1,000	\$810	1.4x
Scenarios to 12/31/21		Bull	Base	Bear	
% from Current		74.5%	44.3%	-42.9%	



MakerDAO

Report. 8/19/21	MKR	24H	7D	30D	200D
Price & Returns	\$731.5	-7.6%	-45.2%	-73.7%	-144.2%
Ann StDev		6.9%	15.8%	33.8%	
Mkt Cap, M	\$708	Circ	Max	TVL, M	MC/TVL
Supply, M		1	1	\$7,512	0.1x
Scenarios to 12/31/21		Bull	Base	Bear	
% from Current		43.2%	17.0%	-30.4%	





Perpetual

Report. 11/2/21	PERP	24H	7D	30D	200D
Price & Returns	\$0.6	-9.7%	-57.8%	-61.5%	-305.7%
Ann StDev		7.9%	19.5%	43.0%	
Mkt Cap, M	\$90	Circ	Max	TVL, M	MC/TVL
Supply, M		150	150	\$31	2.9x
Scenarios to 12/31/21		Bull	Base	Bear	
% from Current		90.3%	53.2%	-47.7%	



SushiSwap

Report. 7/19/21	SUSHI	24H	7D	30D	200D
Price & Returns	\$0.9	-6.5%	-47.5%	-29.7%	-201.4%
Ann StDev		8.3%	18.5%	43.7%	
Mkt Cap, M	\$228	Circ	Max	TVL, M	MC/TVL
Supply, M		243	250	\$1,478	0.2x
Scenarios to 12/31/21		Bull	Base	Bear	
% from Current		77.8%	41.6%	-44.0%	



Synthetix

Report. 8/24/21	SNX	24H	7D	30D	200D
Price & Returns	\$1.7	-7.7%	-43.7%	-45.6%	-149.9%
Ann StDev		7.6%	17.2%	33.0%	
Mkt Cap, M	\$463	Circ	Max	TVL, M	MC/TVL
Supply, M		271	237	\$291	1.6x
Scenarios to 12/31/21		Bull	Base	Bear	
% from Current		54.6%	27.0%	-35.5%	



Yearn

Report. 9/21/21	YFI	24H	7D	30D	200D
Price & Returns	\$4,585.0	-6.4%	-50.3%	-75.2%	-185.2%
Ann StDev		7.0%	15.2%	29.6%	
Mkt Cap, M	\$168	Circ	Max	TVL, M	MC/TVL
Supply, M		0	0	\$781	0.2x
Scenarios to 12/31/21		Bull	Base	Bear	
% from Current		49.6%	25.7%	-33.4%	



Projected prices are determined with the historical average standard deviation of the price returns over the last 24H, 7D, 30D, and 200D periods. Positive projected prices add 0.5*StDev of returns for the corresponding historical period to the last actual $price.\ Negative\ projected\ prices\ subtract\ 0.5*StDev.\ The\ projected\ period\ is\ noted\ in\ each\ asset's\ section\ of\ the\ research$ coverage universe dashboard.



About Us

Enigma Securities is a leading, regulated liquidity provider, offering its clients bespoke liquidity solutions through the use of a proprietary electronic trading platform and API access.

The firm was founded in 2017 as a subsidiary of Makor Partners Ltd, amid growing institutional demand for digital asset trading. Looking to seize the new, exciting opportunities presented by cryptocurrencies and blockchain technology. Enigma became one of the first regulated brokerage firms to set up banking relationships and custody solutions to meet institutional standards.

Since its launch, the firm has expanded its capabilities to the broader Fintech arena, leading innovation while working to bridge the gap between the traditional financial services industry and cryptocurrency markets.



Disclaimer

This document has been prepared by Enigma Securities Limited, with contributions from Smart Money Financial Services, Inc. in cooperation with members of the Makor Group ("Makor" or the "Makor Group") including Makor Securities London Limited, Oscar Gruss & Son, Inc. and Enigma Securities Limited. This document is in-tended for institutional investors and is not subject to all the independence and disclosure standards applicable to research reports prepared for retail investors. This information represents neither an offer to buy or sell any security or cryptocurrency nor, because it does not take into account the differing needs of individual clients, investment advice. Trading cryptocurrency and related instruments carries a high level of risk and may not be suitable for all investors. Those seeking investment advice specific to their financial profiles and goals should contact their Makor Group representative. Makor believes this information to be reliable, but no representation is made as to accuracy or completeness. This information does not analyze every material fact concerning a company, industry, security, or cryptocurrency. Makor assumes that this information will be read in conjunction with other publicly available data. Matters discussed here are subject to change without notice. There can be no assurance that reliance on the information contained here will produce profitable results.

A security or other instrument denominated in a foreign currency is subject to fluctuations in currency ex-change rates, which may have an adverse effect on the value of the security or instrument upon the conversion into local currency of dividends, interest, or sales proceeds. Makor trades, and will continue to trade, the securities covered in this document on a discretionary basis on behalf of certain clients. Such trading interests may be contrary to or entered into in advance of this document.