

Enigma Research Weekly Highlights

27th July 2022



Table of Contents

- 1. Market Updates: last week's price and market analysis for BTC and the majors.
 - a. Market Movers
 - b. Headline of the Week: July 25th, 2022
- 2. Quantitative Research Highlights: our most discussed insights into spot and derivatives markets.
 - a. Futures Yield Monitor, July 27th, 2022
- **3. DeFi Coverage Universe:** fundamental metrics and updates for leading decentralized finance protocols.
 - a. DeFi Coverage Universe Dashboard





Market Update: July 27th, 2022

Market Movers

Indicators	27-July	% CH, DoD	
BTC/USD	\$21,480.40	3.54%	
ADA/USD	\$0.47	4.29%	
SOL/USD	\$37.13	6.1%	
XRP/USD	\$0.34	3.5%	
ETH Gas, gwei	41.64	156.88%	
BTC Dominance	41.62%	0.28%	
Total Mkt Cap, T	\$0.99T	-2.97%	

Headline of the Week July 25th 2022 (Blockworks).

Funding Roundup: Some \$300
Million Poured into Crypto Projects
Last Week







Futures Yield Monitor: July 27, 2022

Bitcoin

SPOT	21,401	21,510	
	Spre	ead \$	
BTCN22 JUL	63.64	(34.64)	
BTCQ22 AUG	58.64	(39.64)	
BTCU22 SEP	103.64	25.36	
BTCV22 OCT	153.64	90.36	
BTCX22 NOV	188.64	150.36	

Spread %			
0.30%	-0.16%		
0.27%	-0.18%		-
0.48%	0.12%		
0.72%	0.42%		
0.88%	0.70%		

Annua	lized %	
-7.91%	0.59%	
-0.74%	-0.22%	
0.80%	1.59%	
1.47%	2.30%	
1.63%	2.61%	

Open Interest				
Actual	Change 1D			
5,446	4 (2,038)			
7,892	2,825			
1,289	694			
143	43			
57	11			

21,474

BRTI

Ethereum

SPOT 1,490 1,491

	Spread \$			
ETHN22 JUL	(0.02)	(0.61)		
ETHQ22 AUG	0.48	0.89		
ETHU22 SEP	0.98	2.89		
ETHV22 OCT	(1.52)	3.39		
ETHX22 NOV	(1.02)	5.89		

Spread %		
0.00%	0.00%	
0.00%	0.00%	
0.00%	0.01%	
-0.01%	0.02%	
0.00%	0.03%	

Oper			
Actual	lized %	Annualized %	
1,54	-55.91%	-68.11%	
1,50	-2.28%	-3.76%	
30	-0.41%	-1.72%	
	-0.15%	-1.86%	
2	0.39%	-1.33%	

Open Interest				
Actual	Char	nge 1D		
1,545	↓	(610)		
1,500	Ŷ	425		
306	T	16		
13	\rightarrow	-		
44		-		

1,495

ETHUSD_RTI

*Note: Annualized % uses CME BRTI & ETHUSD_RTI

Updated: 27/07/2022 10:07ET





DeFi Coverage Universe Dashboard

Aave					
Report: 10/13/21	AAVE	24H	7D	30D	200D
Price & Returns	\$82.5	1.6%	-14.6%	23.2%	-94.5%
Ann StDev		7.3%	18.5%	40.1%	
Mkt Cap, M	\$1,330	Circ	Max	TVL, M	MC/TVL
Supply, M		16	16	\$4,760	0.3x
Scenarios to 12/31/21		Bull	Base	Bear	
% from Current		54.5%	23.8%	-35.5%	

Alchemix

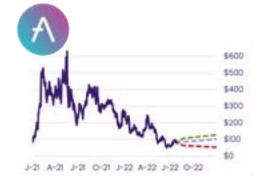
Report: 8/10/21	ALCX	24H	7D	30D	200D
Price & Returns	\$26.0	3.9%	-2.3%	2.7%	-239.5%
Ann StDev		8.1%	19.0%	41.1%	
Mkt Cap, M	\$43	Circ	Max	TVL, M	MC/TVL
Supply, M		2	2	\$127	0.3x
Scenarios to 12/31/21		Bull	Base	Bear	
% from Current		80.3%	47.9%	-44.8%	

Balancer

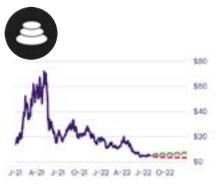
Report. 9/7/21	BAL	24H	7D	30D	200D
Price & Returns	\$5.1	1.1%	-11.5%	-1.0%	-125.8%
Ann StDev		6.9%	16.9%	38.5%	
Mkt Cap, M	\$259	Circ	Max	TVL, M	MC/TVL
Supply, M		51	100	\$1,377	0.2x
Scenarios to 12/31/21		Bull	Base	Bear	
% from Current		51.8%	23.4%	-34.3%	

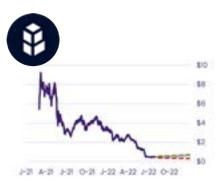
Bancor

Report: 7/27/21	BNT	24H	7D	30D	200D
Price & Returns	\$0.5	-0.3%	-5.7%	-4.6%	-184.2%
Ann StDev		5.0%	13.0%	29.4%	
Mkt Cap, M	\$103	Circ	Max	TVL, M	MC/TVL
Supply, M		211	237	\$155	0.7x
Scenarios to 12/31/21		Bull	Base	Bear	
% from Current		48.7%	29.3%	-32.9%	













DeFi Coverage Universe Dashboard

Compound							
Report: 10/6/21	COMP	24H	7D	30D	YTD		
Price & Returns	\$48.8	-1.2%	-17.1%	-1.9%	-134.9%		
Ann StDev		7.1%	17.2%	40.2%			
Mkt Cap, M	\$492	Circ	Max	TVL, M	MC/TVL		
Supply, M		10	10	\$2,779	0.2x		
Scenarios to 12/31/21		Bull	Base	Bear			
% from Current		63.9%	34.2%	-39.2%			

Curve

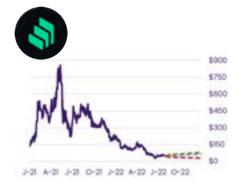
Report: 9/14/21	CRV	24H	7D	30D	200D
Price & Returns	\$1.2	0.3%	-18.1%	46.5%	-136.9%
Ann StDev		8.9%	21.3%	39.7%	
Mkt Cap, M	\$2,117	Circ	Max	TVL, M	MC/TVL
Supply, M		1,792	3,303	\$5,882	0.4x
Scenarios to 12/31/21		Bull	Base	Bear	
% from Current		56.6%	23.1%	-36.4%	

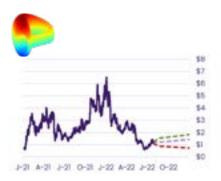
dYdX

Report. 10/19/21	DYDX	24H	7D	30D	200D
Price & Returns	\$2.0	-3.6%	-18.4%	35.0%	-120.8%
Ann StDev		7.8%	18.8%	37.1%	
Mkt Cap, M	\$2,029	Circ	Max	TVL, M	MC/TVL
Supply, M		1,000	1,000	\$573	3.5x
Scenarios to 12/31/21		Bull	Base	Bear	
% from Current		68.3%	38.8%	-40.8%	

MakerDAO

Report. 8/19/21	MKR	24H	7D	30D	200D
Price & Returns	\$918.5	0.2%	-6.3%	-8.6%	-80.2%
Ann StDev		6.8%	15.8%	33.4%	
Mkt Cap, M	\$905	Circ	Max	TVL, M	MC/TVL
Supply, M		1	1	\$8,027	0.1x
Scenarios to 12/31/21		Bull	Base	Bear	
% from Current		42.2%	17.2%	-29.8%	













Perpetual

Report: 11/2/21	PERP	24H	7D	30D	200D
Price & Returns	\$0.7	0.7%	-14.4%	2.8%	-252.8%
Ann StDev		7.8%	19.4%	43.0%	
Mkt Cap, M	\$110	Circ	Max	TVL, M	MC/TVL
Supply, M		150	150	\$22	5.1x
Scenarios to 12/31/21		Bull	Base	Bear	
% from Current		86.6%	52.9%	-46.7%	

SushiSwap

Report. 7/19/21	SUSHI	24H	7D	30D	200D
Price & Returns	\$1.3	-0.7%	-11.0%	9.9%	-164.5%
Ann StDev		8.1%	18.3%	42.7%	
Mkt Cap, M	\$311	Circ	Max	TVL, M	MC/TVL
Supply, M		244	250	\$660	0.5x
Scenarios to 12/31/21		Bull	Base	Bear	
% from Current		70.4%	37.5%	-41.6%	

Synthetix

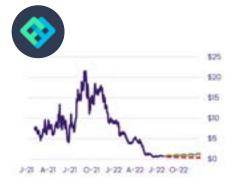
Report: 8/24/21	SNX	24H	7D	30D	200D
Price & Returns	\$3.0	-0.4%	-10.6%	19.7%	-52.8%
Ann StDev		7.9%	18.2%	32.7%	
Mkt Cap, M	\$850	Circ	Max	TVL, M	MC/TVL
Supply, M		284	237	\$483	1.8x
Scenarios to 12/31/21		Bull	Base	Bear	
% from Current		49.8%	23.1%	-33.5%	

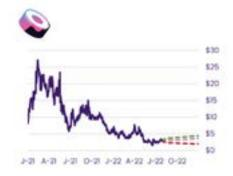
Yearn

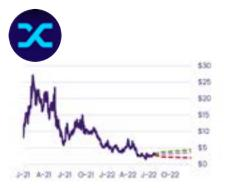
Report: 9/21/21	YFI	24H	7D	30D	200D
Price & Returns	\$6,655.0	-3.0%	-1.0%	7.1%	-160.4%
Ann StDev		7.0%	15.5%	29.9%	
Mkt Cap, M	\$246	Circ	Max	TVL, M	MC/TVL
Supply, M		0	0	\$565	0.4x
Scenarios to 12/31/21		Bull	Base	Bear	
% from Current		50.1%	27.3%	-33.6%	

Notes

Projected prices are determined with the historical average standard deviation of the price returns over the last 24H, 7D, 30D, and 200D periods. Positive projected prices add 0.5*StDev of returns for the corresponding historical period to the last actual price. Negative projected prices subtract 0.5*StDev. The projected period is noted in each asset's section of the research coverage universe dashboard.













About Us

Enigma Securities is a leading, regulated liquidity provider, offering its clients bespoke liquidity solutions through the use of a proprietary electronic trading platform and API access.

The firm was founded in 2017 as a subsidiary of Makor Partners Ltd, amid growing institutional demand for digital asset trading. Looking to seize the new, exciting opportunities presented by cryptocurrencies and blockchain technology. Enigma became one of the first regulated brokerage firms to set up banking relationships and custody solutions to meet institutional standards.

Since its launch, the firm has expanded its capabilities to the broader Fintech arena, leading innovation while working to bridge the gap between the traditional financial services industry and cryptocurrency markets.



Disclaimer

This document has been prepared by Enigma Securities Limited, with contributions from Smart Money Financial Services, Inc. in cooperation with members of the Makor Group ("Makor" or the "Makor Group") including Makor Securities London Limited, Oscar Gruss & Son, Inc. and Enigma Securities Limited. This document is in-tended for institutional investors and is not subject to all the independence and disclosure standards applicable to research reports prepared for retail investors. This information represents neither an offer to buy or sell any security or cryptocurrency nor, because it does not take into account the differing needs of individual clients, investment advice. Trading cryptocurrency and related instruments carries a high level of risk and may not be suitable for all investors. Those seeking investment advice specific to their financial profiles and goals should contact their Makor Group representative. Makor believes this information to be reliable, but no representation is made as to accuracy or completeness. This information does not analyze every material fact concerning a company, industry, security, or cryptocurrency. Makor assumes that this information will be read in conjunction with other publicly available data. Matters discussed here are subject to change without notice. There can be no assurance that reliance on the information contained here will produce profitable results.

A security or other instrument denominated in a foreign currency is subject to fluctuations in currency ex-change rates, which may have an adverse effect on the value of the security or instrument upon the conversion into local currency of dividends, interest, or sales proceeds. Makor trades, and will continue to trade, the securities covered in this document on a discretionary basis on behalf of certain clients. Such trading interests may be contrary to or entered into in advance of this document.